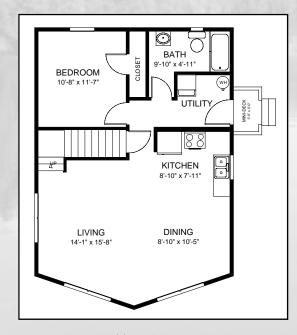
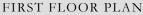


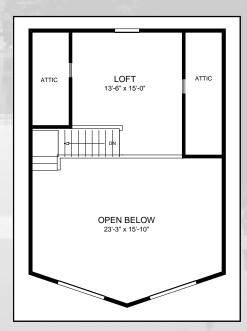
THE MARGRETHE

979 SQ. FT. PROW CHALET









SECOND FLOOR PLAN

All information contained herein was accurate at the time of publication. We reserve the right to make changes in design, features and options and or discontinue models without notice or obligation. Floor plan dimensions and square footage are approximate. ©2005 on floor plans and elevations.